Air North Texas Coalition Thursday, November 30, 2023 1:30 – 3:00 pm

<u>Agenda</u>

1.	Introdu	Introductions					
2.	Overvi	ew .					
	a.	September 21 MeetingKimberlin To					
3.	Discus	Discussion					
	a.	Air Quality Update Jenny Narvaez, NCTCOG					
	b.	Air North Texas Partner Award WinnersKimberlin To					
	C.	Administrative Announcements/Reminders					
		i. Clean Air Corner					
	d.	Website Quantification/Social Media Report					
	e.	New Outreach Items					
	f.	2024 Schedule Kimberlin To					
4.	Other/N	Member UpdatesKimberlin To					
5.	Additio	nal ItemsKimberlin To					
	a.	Next Meeting Information: Thursday, January 18 Conference Call					

Information TBD



End of Ozone Season Recap

Air North Texas November 30, 2023

Jenny Narvaez



Emission Monitoring

National Ambient Air Quality Standards (Criteria Pollutants)

Ozone

Lead

Carbon Monoxide

Nitrogen Dioxide

Particulate Matter

Sulfur Dioxide

Attainment

Nonattainment

Attainment

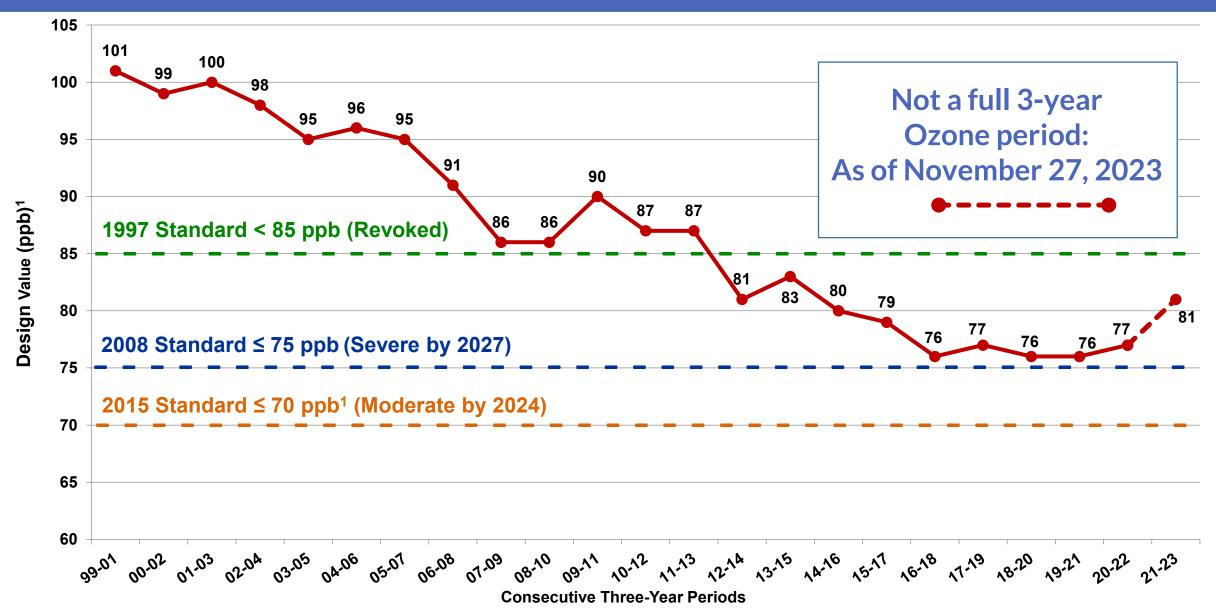
Partial Nonattainment In Navarro County Due to Aggregate Plant

Monitoring and Increased Regulations

Greenhouse Gas Emissions (i.e., Carbon Dioxide)

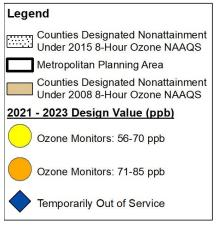


Ozone Design Value Trends

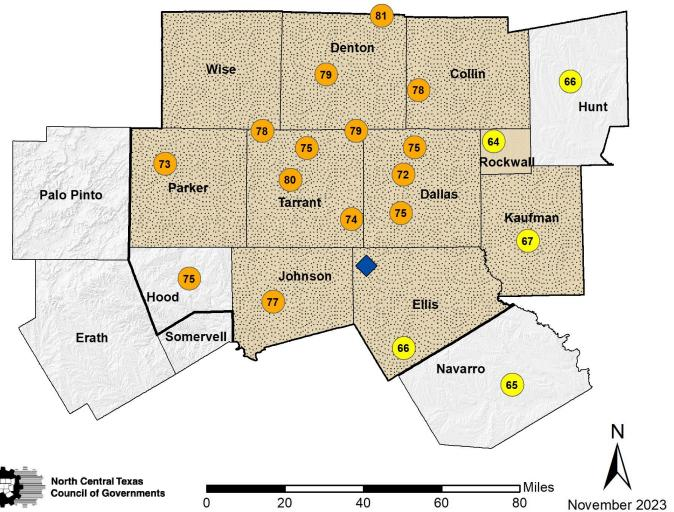


Monitor Locations with Associated Fourth Highest Value

As of November 27, 2023



Colors represent Air Quality Index Breakpoints

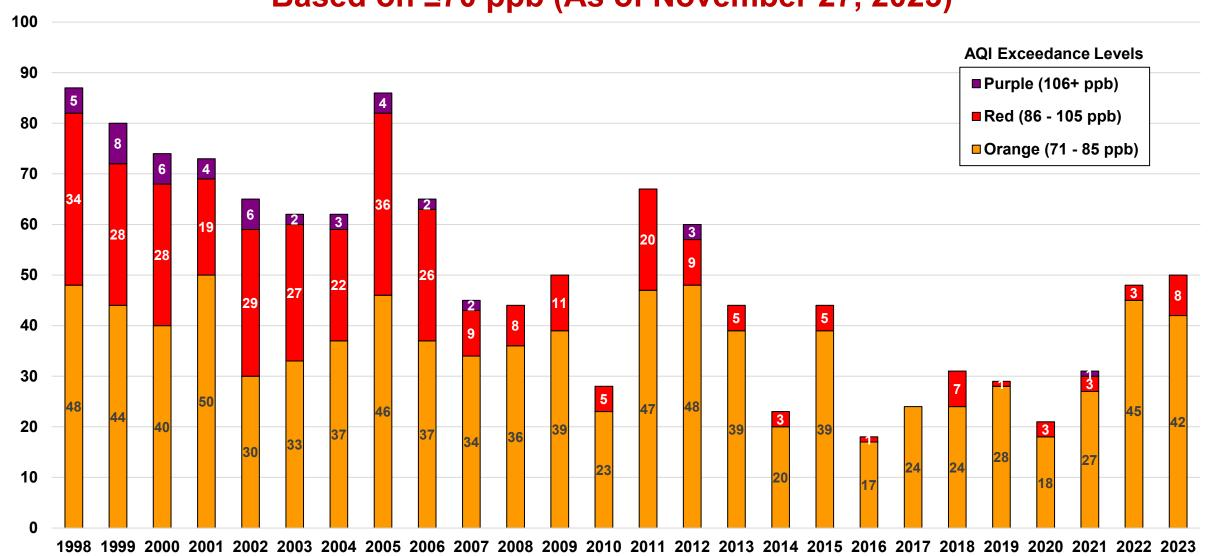


Prevailing Wind Direction During Summer Ozone Season



8-Hour Ozone National Ambient Air Quality Standards -**Exceedance Trends**

Based on ≤70 ppb (As of November 27, 2023)



Timeline and Milestones

2008 Ozone Standard (≤75ppb)

Attainment Date: No later than July 20, 2027

Attainment will be based on 2024-2026 Ozone Monitor Data

*Severe designation = Section 185 fees if unable to reach attainment **EPA Ozone Classifications**

Marginal (3 years to attain)

Moderate (6 years to attain)

Serious (9 years to attain)

Severe (15/17 years to attain)

Extreme (20 years to attain)

2015 Ozone Standard (≤70ppb)

Attainment Date: No later than August 3, 2024

Attainment will be based on 2021-2023 Ozone Monitor Data

Preliminary Ozone Season Monitor Value = 81ppb

Governor submitted voluntary reclassification to EPA (10-12-2023)

TCEQ indicated assistance need for emission reduction strategies



2023 Ozone Season (as of November 27, 2023)

	4 th Highe	st Value fo	or Season	Ozone Season <mark>Monitor</mark> Value -2023	State Air Quality Plan Model Value -2023
Top 10 Monitors	2021	2022	2023		
Pilot Point	85	77	81	<mark>81</mark>	71
Fort Worth Northwest	76	80	84	80	70
Grapevine Fairway	75	78	84	79	72
Denton Airport South	81	78	78	79	70
Frisco	81	73	82	78	<mark>73</mark>
Eagle Mountain	76	77	81	78	72
Cleburne Airport	75	82	75	77	72
Keller	74	72	80	75	71
Dallas Executive	70	77	79	75	68

Source: Texas Commission on Environmental Quality

NO_x and VOC Emissions Apportionment

DFW 10-County Nonattainment Area Nitrogen Oxides (NOx) (tons/day)						
Caumana	Analysis Years				0/ Ch f 200/ h- 2000	0/ 61
Sources	2006	2017	2023	2026	% Change from 2006 to 2023	% Change from 2023 to 2026
On-Road Mobile	284.27	130.77	72.30	60.20	-75%	-17%
Non-Road Mobile	98.06	45.54	34.38	32.03	-65%	-7%
Off-Road Mobile	32.92	25.24	23.59	24.59	-28%	4%
Point (All sources)	57.55	54.80	42.34	42.00	-26%	-1%
Oil & Gas (Production & Drill Rigs)	80.07	13.87	3.61	1.86	-95%	-48%
Area	29.02	26.55	31.33	32.17	8%	3%
Total	581.89	296.77	207.55	192.85	-64%	-7%
DFW 10-County Nonattainment Area Volatile Organic Compounds (VOC) (tons/day)						
	Analysis Years				0/6 / 000// 0000	0/ 61
Sources	2006	2017	2023	2026	% Change from 2006 to 2023	% Change from 2023 to 2026
On-Road Mobile	116.50	64.91	38.74	33.27	-67%	-14%
Non-Road Mobile	64.69	34.01	42.68	44.12	-34%	3%
Off-Road Mobile	5.74	3.66	4.60	4.86	-20%	6%
Point (All sources)	50.44	47.38	23.53	23.56	-53%	0%
Oil & Gas (Production & Drill Rigs)	44.88	32.18	24.72	11.80	-45%	-52%
Area	290.46	236.70	265.77	275.73	-9%	4%
Total	572.71	418.84	400.04	393.34	-30%	-2%

Air Quality 2.0 - Path Forward

Diesel Engines

Idling

Tampering

Locomotives

Construction Equipment

Vehicle Inspection Fraud

Vehicle Miles Traveled

Low Speeds

Hard Accelerations

Cold Starts

Photochemical Modeling

State and National Transport

Weather/Meteorology/High Temperatures

Coal Power Plants

Politics

Energy Consumption



Sample of Mobile Source Air Quality Initiatives




































































Air Quality Handbook

Multilingual

English



https://nctcog.org/nctcg/media/Transportation/DocsMaps/Quality/Air/AQ2022printer_Spring.pdf

Spanish



https://www.nctcog.org/nctcg/media/Transportation/Docs Maps/Ouality/Air/AO2022SPANISH.pdf

Vietnamese



For More Information

CHRIS KLAUS Senior Program Manager

> cklaus@nctcog.org 817-695-9286

VIVEK THIMMAVAJJHALA
Transportation System Modeler

vthimmavajjhala@nctcog.org 817-704-2504 JENNY NARVAEZ
Program Manager
inarvaez@nctcog.org
817-608-2342

DANIELA TOWER
Air Quality Planner
dtower@nctcog.org
817-704-2956

https://www.nctcog.org/trans/quality/air/ozone





THE AWARD FOR OUTSTANDING ACHIEVEMENT IN INITIATIVE IS AWARDED TO CITY OF PLANO





2023



Outstanding Achievement In Initiative

Awarded to

City of Plano

For exceptional support of Air North Texas



THE AWARD FOR OUTSTANDING ACHIEVEMENT IN EDUCATION IS AWARDED TO CITY OF GRAND PRAIRIE





2023



Outstanding Achievement In Education

Awarded to

City of Grand Prairie

For exceptional support of Air North Texas



THE AWARD FOR OUTSTANDING ACHIEVEMENT IN OUTREACH IS AWARDED TO CITY OF DENTON





2023



Outstanding Achievement In Outreach

Awarded to

City of Denton

For exceptional support of Air North Texas



THE ARLO AMBASSADOR AWARD GOES TO CITY OF GRAND PRAIRIE





2023

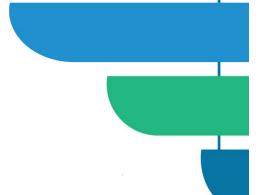


Arlo Ambassador

Awarded to

City of Grand Prairie

For exceptional support of Air North Texas







City of Cedar Hill





AIR NORTH TEXAS

Campaign Bi-monthly Quantification & Social Media Report

Air North Texas Coalition | November 30, 2023

Air North Texas Web Analytics


Visits	2,878	Decreased	By 18% compared to previous period
New Visits	2,842	Decreased	By 16% compared to previous period
Returning Visits	236	Decreased	By 28% compared to previous period
Avg. Time	00:59	Increased	By 73% compared to previous period



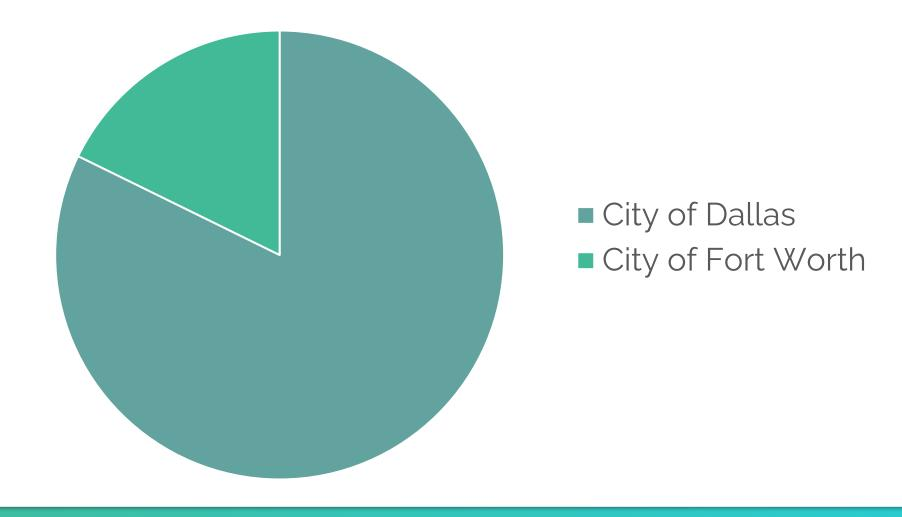
Visits by Device





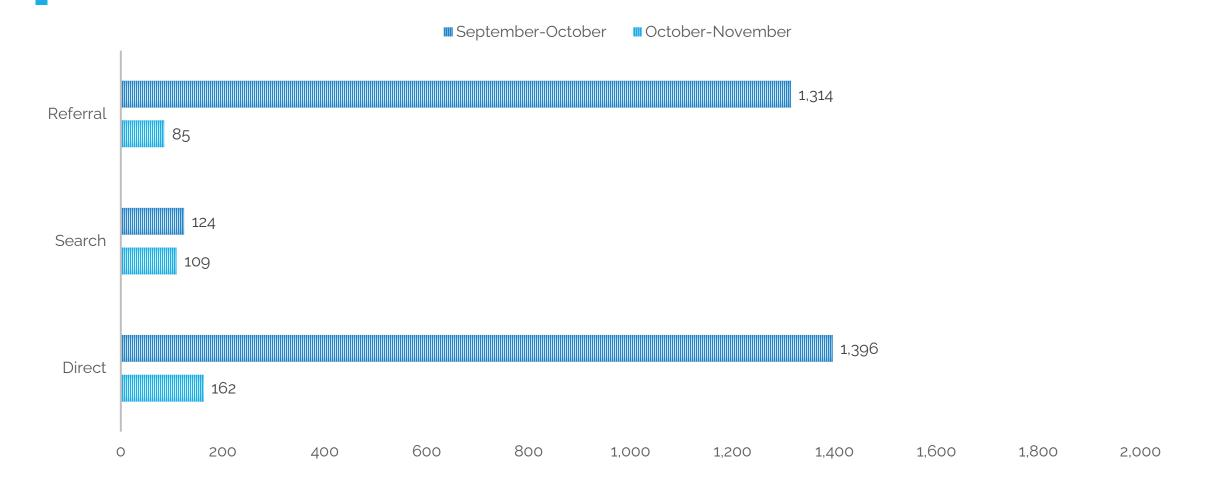


Top Directed Sites





How Visitors Found Air North Texas





Top Pages Viewed









City of Grand Prairie -Municipal Government

@cityofgptx · Government Building



City of Grand Prairie, TX @gp_tx · Oct 29

Bike or Walk in your costume this Halloween like Arlo.
Riding your bike or walking is a great way to reduce the ground-level ozone your car creates. #AirNTX

To learn more ways to reduce air pollution, visit ow.ly/8tri50PW6aC.





City of Grand Prairie, TX @gp_tx · Sep 15

Clean Air Tip: Riding together or bicycling to destinations decreases the amount of dust and exhaust in the air and saves you gas! Find more tips at ow.ly/nH1R50PMh10 #AirNTX





If pumpkin carving is an activity for you, consider using all the pumpkin:

- seeds for snacking or a future pumpkin patch
- pulp for a delicious baked good
- skipping the paint to make your pumpkin compostable #AirNTX

To learn more, visit ow.ly/ljpZ50PVQfZ









City of Denton Sustainability

2.8K followers • 47 following





ANTX NCTCOG CONTACTS

Whitney Vandiver

Communications Manager

(817) 704-5639

wvandiver@nctcog.org

Kimberlin To

Communications Supervisor

(817) 608-2362

kto@nctcog.org

Alissa Soto

Marketing Intern

(817) 695-9295

adsoto@nctcog.org

Air North Texas Coalition Web Page:

https://www.nctcog.org/trans/about/committees/air-north-texas-coalition





Air North Texas Coalition Meeting Schedule - 2024

Conference Calls

Time/Day: 1:30 – 3:00 p.m. / Thursdays – every other month

Call # - TBD

Participant PIN – TBD

On-Site Meetings

Time/Day: 1:30 – 3:00 p.m. / Thursday, May 16, 2024

1:30 – 3:00 p.m. / Thursday, November 21, 2024

Location: NCTCOG – Fred Keithley Conference Room

616 Six Flags Drive

Arlington, Texas 76011

Schedule

January 18 Conference call

March 21 Conference call

May 16 On-site meeting

July 18 Conference call

September 19 Conference call

November 21 On-site meeting

^{*} Calls for Presentations from partners accepted two-weeks prior to on-site meetings.