RNMENTS ш

0

E REP

S

δ Σ

0

PERF

⋖

DW ANNU

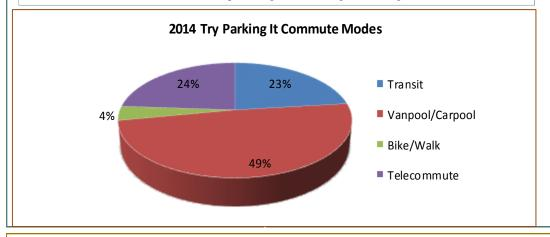
0 1 4

Information as Reported through TryParkingIt.com

Commute Modes January — December 2014

Commute Mode	Number of Times Used	VMT Reduced (mi)	Percentage Used
Transit	2,616	110,540	23
Vanpool – Ride	1,404	110,021	13
Vanpool – Drive	1,261	90,329	11
Carpool – Ride	1,587	69,551	14
Carpool – Drive	1,279	54,536	11
Telework Center	11	710	0
Bicycle	447	4,603	4
Telecommute	2,751	136,396	24
Walk	14	282	0

Note: The commute modes used, as reported through the Try Parking It website, are listed in the table above. It is important to note that these statistics are based on the commute activities voluntarily reported on the website. The actual commute mode percentages used throughout the region will differ.



Emissions Report January — December 2014

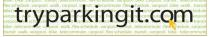
Vehicle Type	Miles Reduced	VOC (lbs)	NOx (lbs)	CO (lbs)	PM (lbs)	CO2 (lbs)	SO2 (lbs)
Automobiles [gas]	377,851	469	409	6,272	9	306,868	6
Automobiles [diesel]	О	О	О	О	0	0	0
SUV/Truck/Van [gas]	194,676	304	378	4,497	5	220,519	4
SUV/Truck/Van [diesel]	0	О	О	О	0	0	0
Motorcycle	0	О	О	О	0	0	0
Hybrid Vehicle	0	0	0	0	0	0	0
Totals	572,526	774	787	10,769	14	527,386	10

Employer and Emissions Report

Employer Statistics January — December 2014

The Try Parking It website continued to receive new employer registrations throughout 2014. Between the months of January and December, 396 new employers were reported.

Total Employers Registered	3,205		
Total Number of Users to Date	17,381		



2014 ANNUAL REPORT: TRY PARKING IT PROGRAM

NORTH CENTRAL TEXAS
COUNCIL OF
GOVERNMENTS
TDM PROGRAM

Contact Information

Tori Wilson Tel: 817.695.9249 twilson@nctcog.org

Sonya Landrum Tel: 817.695.9273 slandrum@nctcog.org

tryparkingit.com

Try Parking It E-Newsletters released in 2014 are available online. Please click the links below to access the documents.

December 2014 Edition

November 2014 Edition

Sept/Oct 2014 Edition

August 2014 Edition

July 2014 Edition

June 2014 Edition

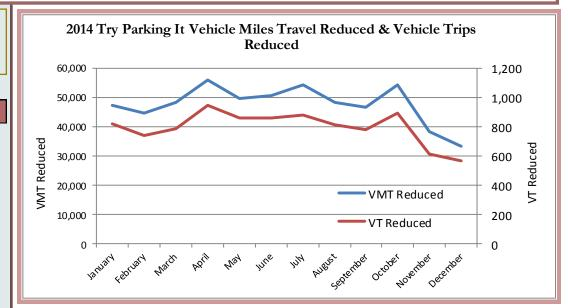
May 2014 Edition

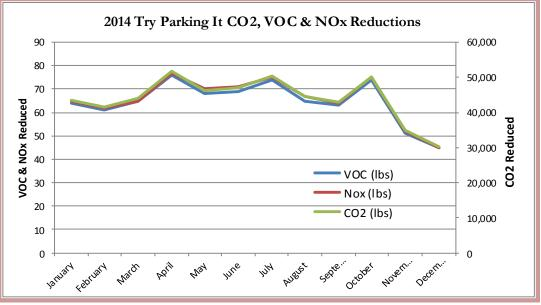
April 2014 Edition

March 2014 Edition

February 2014 Edition

January 2014 Edition







NORTH CENTRAL TEXAS
COUNCIL OF
GOVERNMENTS
TDM PROGRAM

Contact Information

4

20

R

H

MB

H

DEC

K

PE

M

V

K

90

K

P

0

NPO

V

Tori Wilson Tel: 817.695.9249 twilson@nctcog.org

Sonya Landrum Tel: 817.695.9273 slandrum@nctcog.org



www.nctcog.org





www.dart.org



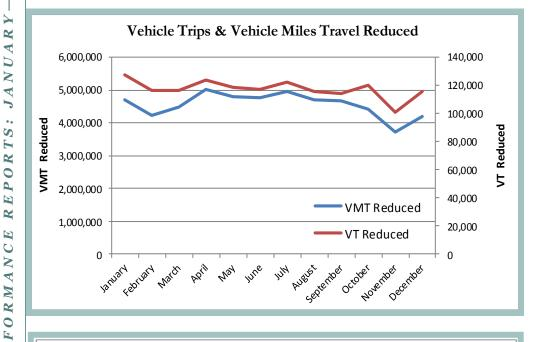
www.the-t.com

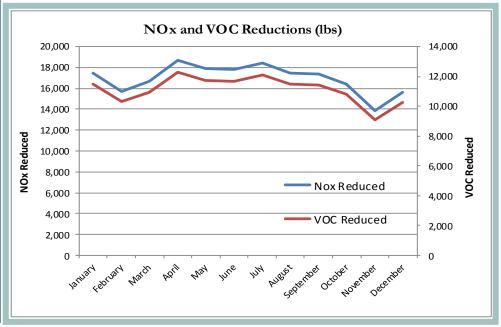


www.dcta.net

Regional Vanpool Program Jan-Dec 2014

Vanpool Program	DART	The T	DCTA	Combined
Total Number of Vans to Date	161	170	25	356
Average Number of Participants Per Month	1,698	1,213	238	3,148
Average Vehicle Miles of Travel Reduced Per Month	2,495,482	1,684,435	371,957	4,551,874
Average Vehicle Trips Reduced Per Month	64,418	43,966	9.057	117,440
Total NOx Emissions Reduced (lbs)	111,472	75,242	16,616	203,330
Total VOC Emissions Reduced (lbs)	73,215	49,420	10,913	133,548





Z W Z Z G ш

0 R

RFORMANCE RE

PE

4 TDM ANNUA

Try Parking It Program and Regional Vanpool Program Yearly Comparisons (2012 -2014)

Try Parking It Program (VMT Reduced and Percent Used)							
Commute Mode	2014		2013	}	2012		
	VMT Reduced	Percent Used	VMT Reduced	Percent Used	VMT Reduced	Percent Used	
Carpool	124,087	25%	146,140	26%	232,168	36%	
Vanpool	200,350	24%	179,434	20%	185,546	16%	
Telework Center	710	ο%	698	0%	1,272	ο%	
Bicycle	4,603	4%	7,594	5%	20,234	9%	
Telecommute	136,396	24%	143,195	24%	131,340	17%	
Transit	110,540	23%	113, 220	25%	127,927	22%	
Walk	282	0%	451	0%	379	0%	

Regional Vanpool Program (DART, The T, and DCTA Combined)						
Year of Performance	2014	2013	2012			
Total Number of Vans	356	386	397			
Average Gas Price Per Gallon	\$3.23	\$3.41	\$3.46			
Average Number of Participants Per Year	3,148	3,343	3,507			
Average Vehicle Miles of Travel Reduced Per Month	4,551, 874	5,165,066	5,337,357			
Average Vehicle Trips Reduced Per Month	117,440	125,081	132,126			
Total NOX Emissions Reduced (lbs)	203,330	230,721	238,415			
Total VOC Emissions Reduced (lbs)	133,548	151,538	156,593			

Park and Ride Additions

Over the past 12 months, two new Park and Ride (PNR) facilities have opened along the IH 30/Tom Landry corridor. The PNR in Grand Prairie at IH 30 and Belt Line Road offers 328 parking spaces and will provide easy access to the IH 30 HOV/Managed Lane. It also includes a 233' Prairie Ribbon mural made of recycled glass tiles on the east retaining wall. The PNR in Arlington at the IH 30 HOV/Managed Lane T-ramp and Copeland Road provides direct access to the T-ramp. It offers 100 parking spaces and features such as lighting, signage, and sidewalk accessibility. Both PNR facilities are great connection locations for users of DFW Connect-A-Ride, the region's real-time carpooling website, and Try Parking It vanpool and carpool users.