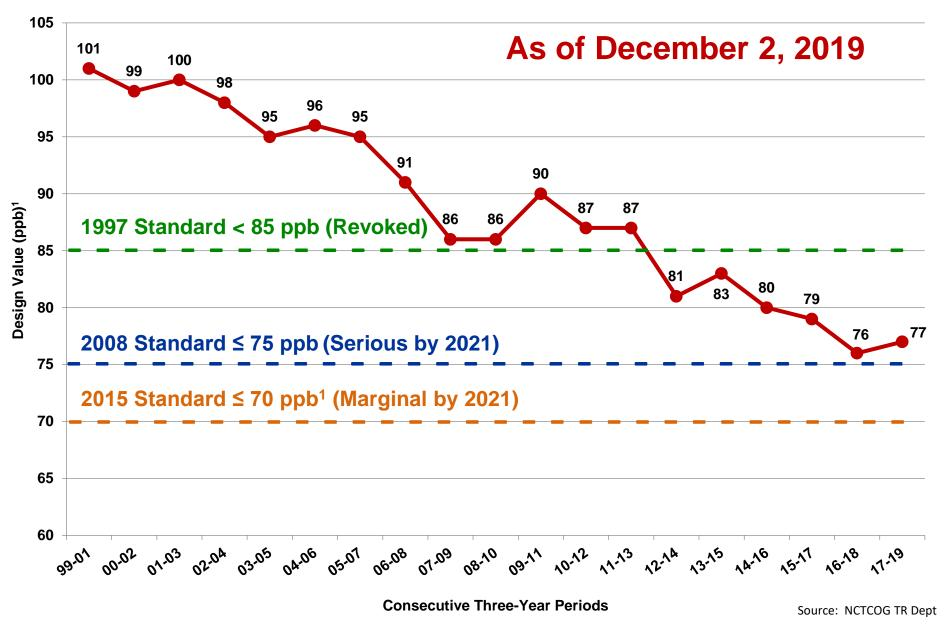
# START OF 2020 OZONE SEASON; A NEW DAY

Surface Transportation Technical Committee • March 27, 2020

Jenny Narvaez, Program Manager



### 8-Hour Ozone NAAQS Historical Design Value Trend



<sup>1</sup>Attainment Goal - According to the US EPA National Ambient Air Quality Standards, attainment is reached when, at each monitor, the *Design Value* (three-year average of the annual fourth-highest daily maximum eight-hour average ozone concentration) is equal to or less than 70 parts per billion (ppb).

# 2020 Transportation Trends

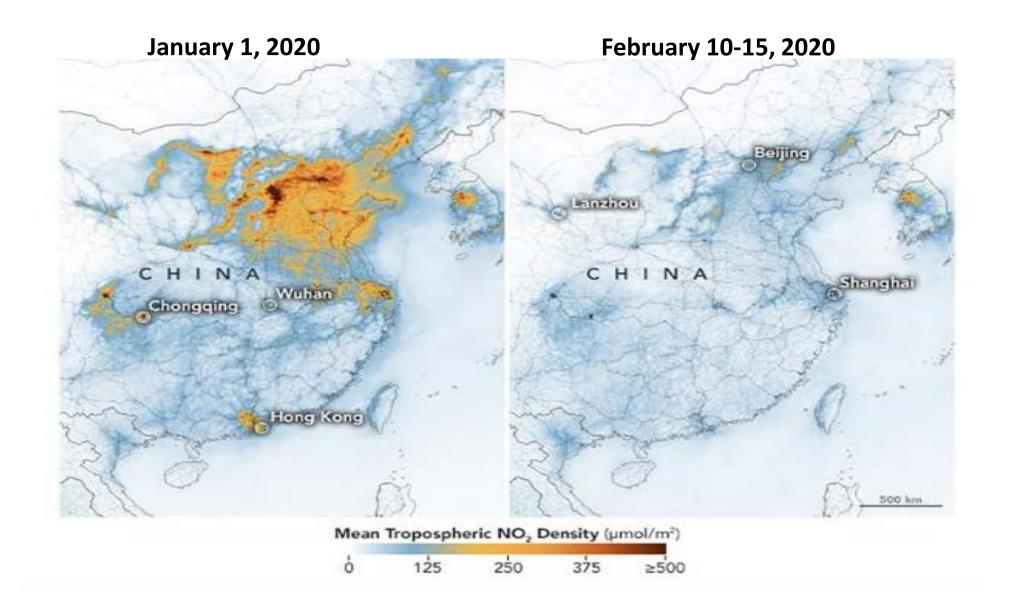
### Additional Monitoring Into the Future:

Vehicle Miles Traveled Heavy-Duty Medium-Duty Light-Duty Gasoline Sales
Diesel Sales

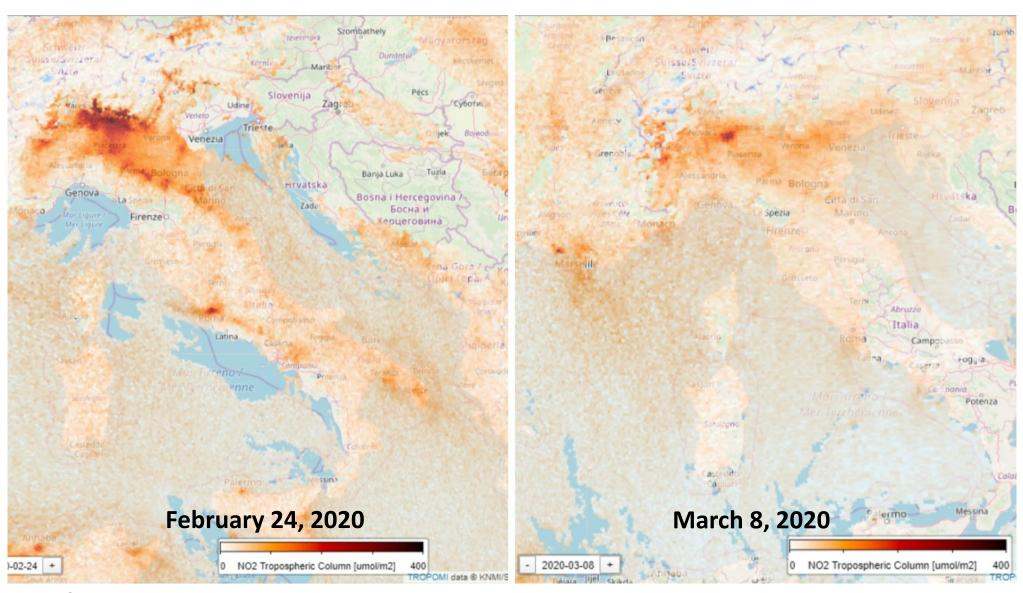
**Transit Ridership** 

Daily Congestion During Peak Period

### NITROGEN DIOXIDE EMISSIONS IN MAJOR CHINESE CITIES



# NITROGEN DIOXIDE EMISSIONS IN ITALY



Source: European Space Agency

# Importance of 2020 Ozone Season

The third of three-year cycle that will determine next phase

Two ways to measure success:

- 1. Collectively, all monitors have a 2018-2020 design value at or less than the ozone standard = Attainment
- 2. Individually, each monitor has a 2020 design value at or less than the ozone standard = 1-year Extension

Staff will monitor and provide monthly updates throughout the ozone season

# For More Information

Jenny Narvaez
Program Manager
(817) 608-2342
JNarvaez@nctcog.org

Vivek Thimmavajjhala

Transportation System Modeler (817) 704-2504

VThimmavajjhala@nctcog.org

Nick Van Haasen Air Quality Planner (817) 640-3300

NVanhaasen@nctcog.org



# Transit-Oriented Development Parking Study

Surface Transportation Technical Committee | March 27, 2020 Travis Liska, Senior Transportation Planner



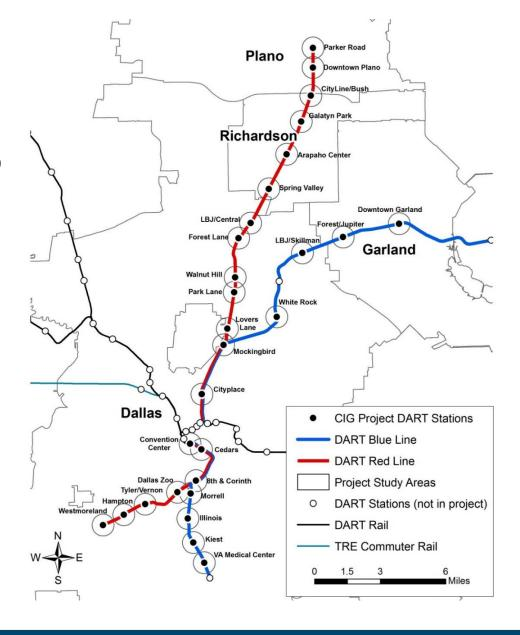
# **TOD Planning Pilot**

Federal Transit Administration Grant to NCTCOG in 2016 - \$1.75 million

Partnership: NCTCOG, DART, Dallas, Richardson, Plano, Garland

- First/last pedestrian mile
- 2. Parking
- 3. Survey TOD residents, businesses, employees

Goal: Increase TOD and ridership in corridors



# Parking Challenges to TOD

**Subsidizes** driving, reducing the economic incentive to use other modes or carpool (parking is free, but DART day pass = \$6)

Increases the cost of development (\$17K - \$40K per space)

**Expands** geometry to often unwalkable scale

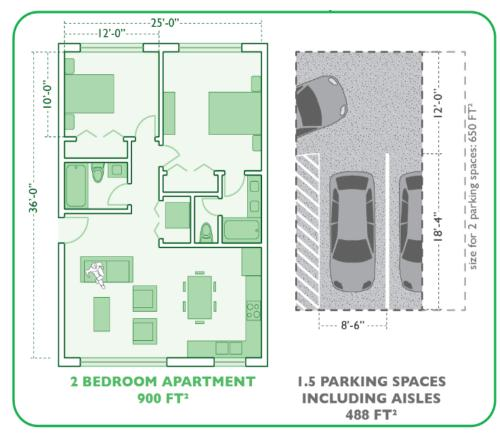
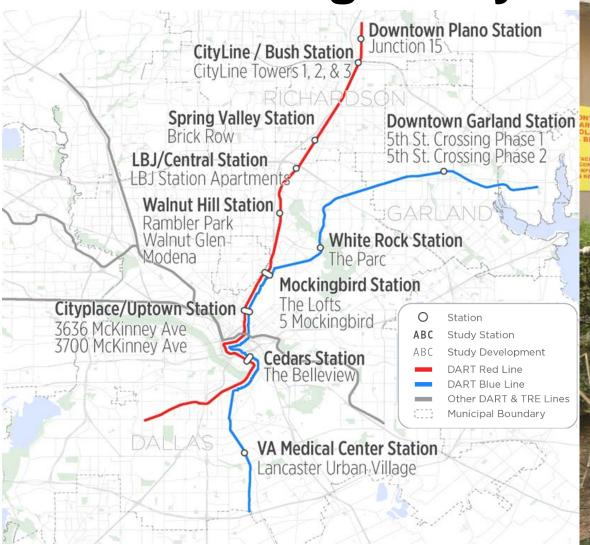
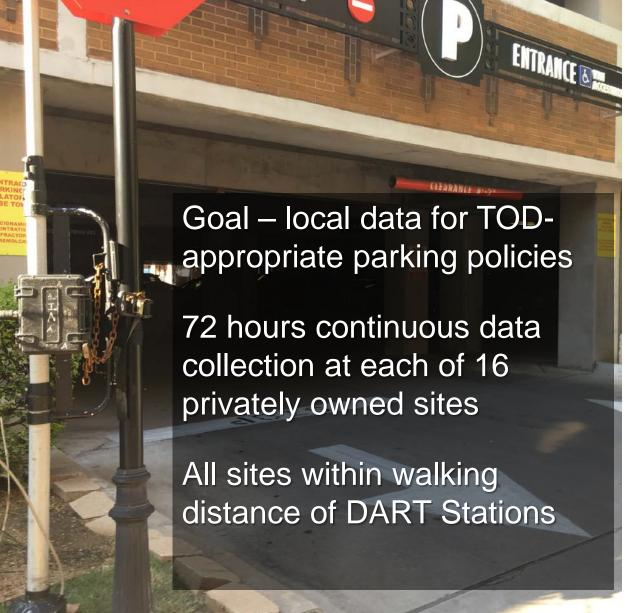


Image source: Graphing Parking - https://graphingparking.com/

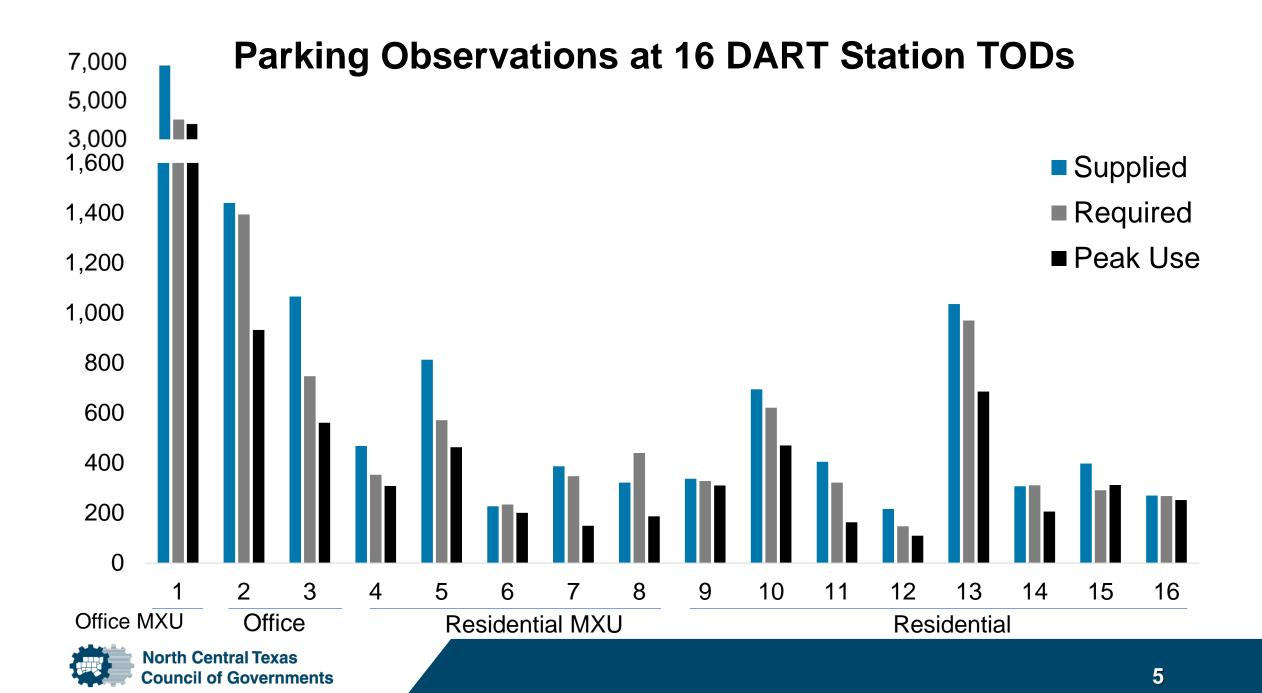


# **TOD Parking Study**









# **Excess Capacity**

Excess parking capacity in 13 of 16 sites never peaked these 13 sites totaled over above 80% utilization. 4,500 spaces **PARKING UTILIZATION** 80% 100%



0%

# **Workforce Housing**

Cost: garage spaces (\$17k to \$40k per space) – 4,500 vacant spaces total value at least \$80 million

Transit riders: Majority in region have a HH income under \$50k (2014 regional transit survey)

**Finding**: Two workforce housing TODs in this study, peak parking use:

- Lancaster Urban Village (40%)
- The Belleview (50%)

Less parking demand than other multifamily housing



# **Public Private Coordination**

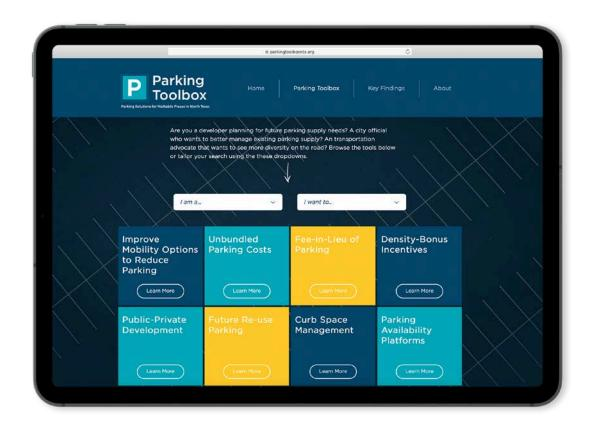
Minimum city requirements were exceeded by developers at most sites

**Influence** of commercial real estate private sector is important to parking supply

Communication beyond/ with developers to educate brokers and lenders is needed



# Report and Recommendations



www.parkingtoolboxNTX.org

15 strategies/policies toolbox

Final report/data summary

# Parking Toolbox



EFFICIENCY
Shared / public
parking





TECHNOLOGY
Availability web/
app platforms

# Contact

Travis Liska, AICP

Senior Transportation Planner

tliska@nctcog.org

Karla Weaver, AICP

Senior Program Manager

kweaver@nctcog.org

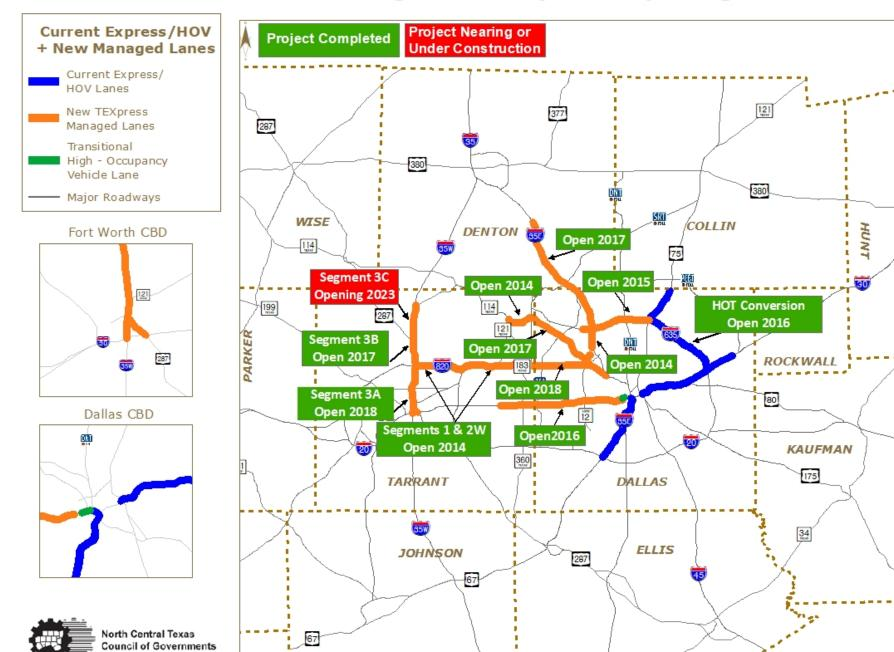


# Auto Occupancy/HighOccupancy Vehicle Quarterly Report

Surface Transportation Technical Committee Meeting
March 27, 2020
Natalie Bettger

Council of Governments

### **Near Term Managed Lane System Openings**



### **Toll Managed Lane Data Monitoring**

### Cumulative December 2013 – January 2020

**How much HOV 2+ Subsidy has the RTC been responsible for?** 

\$5,572,635 as of January 2020

How much of the Vanpool Toll reimbursement has the RTC been responsible for?

\$ 12,264 from October 2014 – February 2020

How long can the RTC keep the HOV policy at 2+?

For now, it remains 2+ and it will continue to be monitored quarterly

Have there been any additional NTTA customer service needs?

No, minimal impact

Have the speeds on the Toll Managed Lane facilities dropped below 35 mph?

No

**Toll Managed Lane Data Monitoring** 

Cumulative December 2013 – January 2020			
Facility	HOV 2+ Subsidy Costs	NTTA Customer Service (Additional Needs)	Project Performance Events (Speeds < 35 mph)
North Tarrant Express  • SH 183/121 from IH 35W  to SH 121  • IH 35W from IH 30 to US 287	\$2,518,184	Negligible	0
<ul> <li>LBJ Express</li> <li>IH 635 from Preston Road to Greenville Avenue</li> <li>IH 35E from Loop 12 to IH 635</li> </ul>	\$3,054,451	Negligible	0
<b>DFW Connector</b> SH 114 from Kimball Avenue to Freeport Parkway	N/A	Negligible	0
IH 30 Managed Lanes IH 30 from SH 161 to Westmoreland Road	N/A	Negligible	0
IH 35E Managed Lanes IH 35E from FM 2181 (Teasley) to LBJ	N/A	Negligible	0



### Update

**Automated Vehicle Occupancy Verification** 

Through Friday, March 20, 2020



### **HOV** Users

January 24 – March 20, 2020

Website Visits: 61,233

Users: 29,780

Vehicles: 26,210

Occupant Passes: 5,531



# **HOV Discount Data Monitoring**



January 24 - March 20, 2020

```
Total Transactions – 394,207
      LBJ / NTE Partners – 195,232
      TxDOT - 198,975
Total HOV Transactions – 152,698 (~40%)
     LBJ / NTE Partners – 76,477
     TxDOT - 76,221
Unique Transactions – 20,688
     LBJ / NTE Partners – 12,004
     TxDOT - 8,684
```

# Violation Identification







Ongoing analysis of usage data for consistent, coordinated unusual patterns indicative of potentially violating the GoCarma terms of services (e.g. person carries 2nd phone).

Notification 1

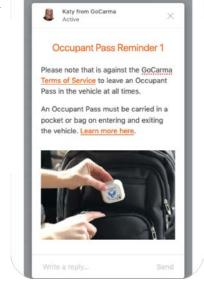
Notification 2

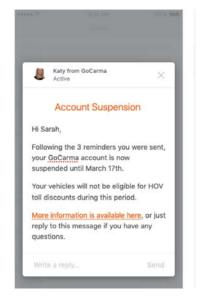
Notification 3

Suspension Period

Escalating email and in-app notifications, reminding the user of correct usage.

Hopefully, the user will change their behavior and avoid a suspensions of their GoCarma account.





User's vehicles are suspended from HOV eligibility for an initial 30-day period.

### **Future Data Items**

Total and HOV Transactions by Corridor

Average Speed on Managed Lane by Corridor

Average Speed on General Purpose Lanes by Corridor

• Others?

# **Questions/Contacts**

### **Natalie Bettger**

Senior Program Manager <u>nbettger@nctcog.org</u> 817-695-9280

### **Amanda Wilson**

Program Manager awilson@nctcog.org 817-695-9284

### **Dan Lamers**

Senior Program Manager dlamers@nctcog.org 817-695-9263

### **Berrien Barks**

Program Manager bbarks@nctcog.org 817-695-9282



# BUILD Grants

Better Utilizing Investments to Leverage Development Transportation Discretionary Grants Program

Source: USDOT BUILD Discretionary Grants - www.transportation.gov/BUILDgrants

**Surface Transportation Technical Committee** 

Information Item – Program Overview and Notice of Funding Availability

### **Program Overview**

2

- BUILD Better Utilizing Investments to Leverage Development
- \$1 Billion Available Nationwide in FY 2020:
  - Award Request: Max. \$25 Million; Min. \$5 Million (Urban)/\$1 Million (Rural)
  - □ Distribution: Max. < 10% per State; 50% Rural/50% Urban
- Application Submittal Deadline May 18, 2020
- BUILD Award Announcement Deadline September 15, 2020
- Obligation Deadline September 30, 2022
  - Signed/executed agreement between USDOT and Grant Recipient
  - Completed environmental clearance, design, and right-of-way acquisition required
- Expenditure Deadline September 30, 2027
- As of yet, no announcements have been made of possible COVID-19 impacts

### **Issues Affecting Regional Project Selection**

- Texas Transportation Commission approval required in advance for projects where TxDOT could be requested to act as grant recipient and/or implementing agent on behalf of a local government applicant
- Majority of recent submittals (BUILD, INFRA, TIGER, FASTLANE, etc.) and existing project commitments (MTP, 10-Year Plan, TIP, etc.) for on-system roadways were funded through other means
- Likely submittal outcome: 1 rail project (east/west); 2 roadway projects (one each east/west)







### **Potential Project Candidates**

- Rail
  - North Texas MOVES Program (BNSF, DART, Trinity Metro)
- Roadway (East)
  - IIPOD Enhanced Mobility Project (Dallas County)
    - Select thoroughfare improvements
    - Advanced transit connectivity
- Roadway (West)
  - East-West Connector (DFW Airport/FAA)



- Project funding sources, amounts, and BUILD Grant requests to be determined
- Additional candidate recommendations welcome through Friday, April 3, 2020
  - All candidate projects must be consistent with the Mobility 2045 Plan
  - Local governments/transportation partners encouraged to submit candidate projects not selected by NCTCOG

## **Proposed Submittal Timeline**

_
Е.

February 18, 2020	BUILD Grant Notice of FY 2020 Opportunity Announced
March 27, 2020	STTC Information (Identify Candidate NCTCOG Projects)
April 3, 2020	Deadline for Candidate Project Recommendations
April 24, 2020	STTC Action (Project Scope, Cost Estimates, & Funding Sources Finalized)
May 1, 2020	Request Deadline for Letters of Support (Other Candidate Projects) Send to Rebekah Hernandez - <a href="mailto:rhernandez@nctcog.org">rhernandez@nctcog.org</a>
May 14, 2020	RTC Action
May 18, 2020	BUILD Application Submittal Deadline - www.grants.gov
May 28, 2020	Executive Board Endorsement (NCTCOG Projects)

# **Contact Information**

### **Natalie Bettger**

Senior Program Manager (817) 695-9280 nbettger@nctcog.org

### **Dan Lamers**

Senior Program Manager (817) 695-9263 dlamers@nctcog.org



### **Christie Gotti**

Senior Program Manager (817) 608-2338 cgotti@nctcog.org

### Karla Weaver

Senior Program Manager (817) 608-2376 kweaver@nctcog.org

### **Application Preparation**

### **Jeff Hathcock**

Program Manager (817) 608-2354 jhathcock@nctcog.org

### **Jody Loza**

Principal Transportation Planner (817) 704-5609 jloza@nctcog.org

### Jeffrey C. Neal

Senior Program Manager (817) 608-2345 jneal@nctcog.org

### **Shannon Stevenson**

Senior Program Manager (817) 608-2304 sstevenson@nctcog.org

### **Surface Transportation Technical Committee**

Information Item – Program Overview and Notice of Funding Availability